

LOCAL MANUFACTURING, DIRECT SALES

FULL-SERVICE INSTALLATIONS



Single HungSingle SliderDouble HungFixed Shapes3-Lite SliderCasementAwning

ELITE 5400 SERIES

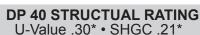
2019 CATALOG

Ringer Windows • Factory and Showroom • 205 Mustang Cove • Taylor • Texas • 76574 Phone: 512-989-7000 • Web: ringerwindows.com

Premium Elite 5400 Series Double Hung Double Tilt







* Using Cardinal Low-E 366 - no Grids





A+ BBB

Rating



Our Beautiful Double Hung window features a dual operating sash system with upper and lower sash operation. A full double-tilt sash feature allows for easy cleaning and superior ventilation. This window is especially good for multi-story homes where cleaning can be performed from the inside without removing the screens. Armed with our advanced Low-E 366 protection, it's hard to beat the performance of this outstanding window.

KEY FEATURES

- Lifetime Warranty
- Low-E 366 Glass
 Blocks up to 95% of harmful UV rays
 Reduce HVAC costs
- Factory Direct
- Full BetterVueTM Screen
- Robust 3 1/4" Frame Depth
- Available Options
 - Grids in standard and artistic styles
 - i-89, 270, 340 (anti-glare) Low-E Glass
 - Privacy, Security, & Tempered Glass
- Superior Sound Control
 Double strength glass
 - Laminate Option

Double Paned Glass

(Crystal clear views & hermetically sealed with Argon Gas)

Low Maintenance

Available in Three Great Colors





Premium Elite 5400 Series Single Hung Single Tilt



ENERGY STAR

 Multichamber design for maximum efficiency
 Double strength glass

Interlocking rail system

Reinforced sash

- Hermetically sealed double paned glass
- Argon gas fill option

True sloped sill design

BEINER

A+ BBB

Rating

Single Hung Window Cross-section in Almond
DP 50 STRUCTUAL RATING

U-Value .30* • SHGC .22* * Using Cardinal Low-E 366 - no Grids







Our Full-Feature Single Hung window is economical and has been installed in countless homes for many years. The top sash is fixed and the bottom sash is fully operable including our tilt-in feature for easy cleaning without removing the screen! Create a uniqe custom Single Hung window with a shaped top, change the sash height, or combine with other Elite 5400 Series windows for unlimited window designs for your home!

KEY FEATURES

- Lifetime Warranty
 Low-E 366 Glass
 - Spectrally Smart blocking 95% suns heat
 Blocks up to 95% of harmful UV rays
- Factory Direct - Ultra affordable
- Robust 3 1/4" Frame Depth
- Superior Sound Control
 Double strength glass, Laminated Option
- Double Paned Glass - Argon Gas Filled and hermetically sealed with crystal clear views

Available Options

- Arch & Shaped Top
- Grids colonial, prairie, accent, and more
- Modified Sash Height Options
- Low-E, Privacy, Security, & Tempered Glass
- Low Maintenance

Available in Three Great Colors

"Almond"

"Clay"

Premium Elite 5400 Series Single & 3 Lite Horizontal Slider





AWARD



Our Horizontal Single Slider is a great option for difficult to reach areas, such as over a sink or bed. It's perfect for smaller venting options in bathrooms or shower areas. The versatile design allows for combining with fixed picture windows for unique combinations in unique spaces! Our 3 Lite-Slider with left and right sliding sashes with a

Fixed Center is Ideal for Really WIDE spaces.

KEY FEATURES

æ

- Lifetime Warranty
- Low-E 366 Glass
 Blocks up to 95% of Harmful UV Rays
 3 Layers of Low-E Reduces HVAC Costs
- Factory Direct = Affordable
- Full 3 1/4" Frame Depth
- Available Options
 - Low-E with i-89, Room Darkening 340 glass
 Grids
 - Privacy, Security, & Tempered Glass

Superior Sound Control

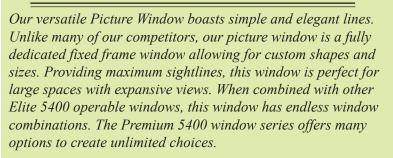
- Double strength glass
- **Double Paned Glass with Argon** (hermetically sealed for crystal clear views)

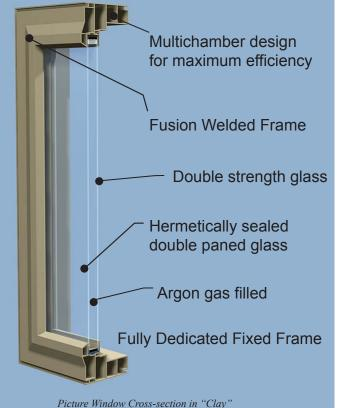


Premium Elite 5400 Series Picture Window & Shapes









- Double strength glass





DP 50 STRUCTUAL RATING U-Value .26* • SHGC .23*





- Lifetime Warranty
- Triple Coated 366 Low-E Glass - Spectrally smart to block 95% of harmful UV and IR (heat)
- Factory Direct - Ultra affordable
- Robust 3 1/4" Frame Depth
- Available Options
 - Sun activated Self-cleaning NEAT glass
 - Grids, polygonal shapes, rounds and arches
 - Privacy, Security, & Tempered Glass
 - i-89 (4 coat), 270(2 coat), 340(anti-glare) Low-E
- Superior Sound Control


Double Paned Glass

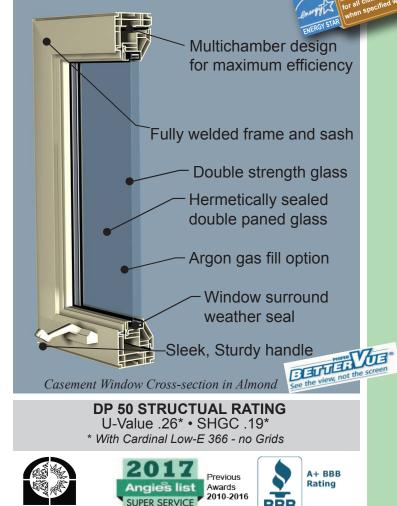
(hermetically sealed for crystal clear views with Argon Gas)

Low Maintenance

Available in Three Great Colors "Almond" "Clay" "White"

Premium Elite 5400 Series Single & Twin Casement





AWARD



Our Gracefully Styled Casement Window is our top-of-the-line window product featuring a sleek and contemporary design. The Casement and Awning Window styles fully open to allow for maximum ventilation. They're exceptionally strong and provide the most outdoor viewing area of any operable window. The exquisite Double Casement features opposing opening sashes for panoramic viewing with old fashion charm.

KEY FEATURES

- Lifetime Warranty
- Low-E 366 Glass
 Blocks up to 95% of harmful UV/IR rays
 - Ideal for Year Round Texas Energy Efficiency
- Factory Direct
- Custom Configurable
- Full 3 1/4" Frame Depth
- Full Interior Removable Screen
- Superior Sound Control
 Double strength glass
- Double Pane Glass with Argon
 Hermetically sealed for crystal clear views
- Dual Operating Arm
 Superior Open & Close action Built to Last
- Egress & Washability Hinges

Additional Available Options

Grids, Privacy, Security, and Safety glass Low-E wth i-89 and 340 Room-Darkening Low-E





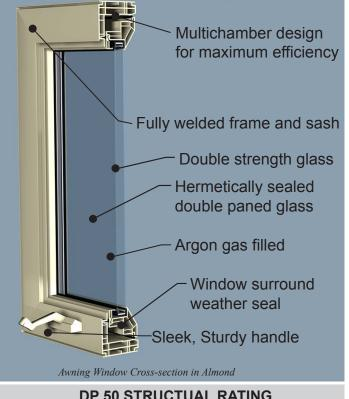
"Almond"

"Clay"

Premium Elite 5400 Series

Awning





DP 50 STRUCTUAL RATING U-Value .26* • SHGC .19* * Using Cardinal Low-E 366 - no Grids







The top hinge, crank style Awning Window is our top-of-the-line window product featuring a sleek and contemporary design. The Awning window is suitable to accomodate 24" to 36" tall openings with a full interior BetterVue screen to allow for ventilation with a full view. It's exceptionally strong and provides the most outdoor wide viewing area of any operable window. The Awning Window may be paired with fixed picture windows to create unique combinations for your home.

KEY FEATURES

- Lifetime Warranty
- Low-E 366 Glass
- S See the view, not the sc
 - Blocks up to 95% of harmful UV rays
 - Reduces HVAC costs
 - 270, i89, and 340 anti-glare options
- Custom Configurable
- Full 3 1/4" Frame Depth
- Interior BetterVue Screen
- Superior Sound Control
 Double strength glass, laminated glass option
- Double Paned Glass with Argon (hermetically sealed for crystal clear views)
- Dual Operating Arm

 Superior open/close action built to last
- Elegantly Styled Rotating Handle
- Available Options

Privacy, Security, & Tempered Glass

Available in Three Great Colors







"Almond"

A+ BBB

Rating

"Clay"